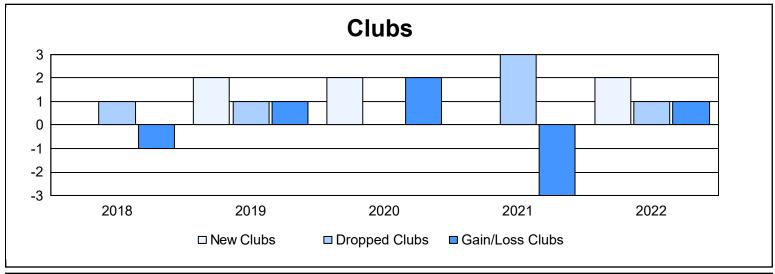
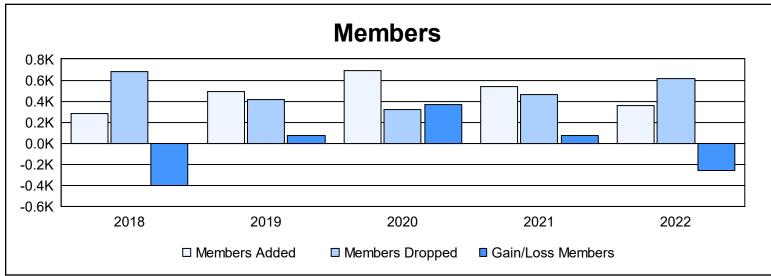
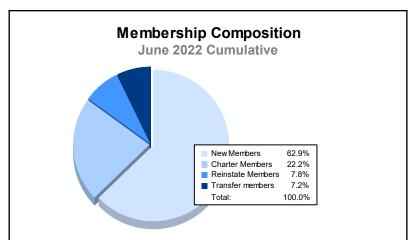
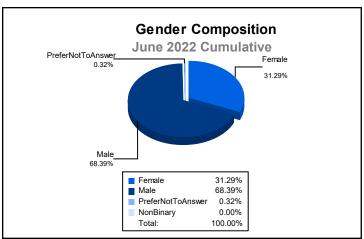
District 300 E2 As of June 2022 Cumulative

Year	New Clubs	Dropped Clubs	Gain/ Loss Clubs	New Members	Charter Members	Reinstate Members	Transfer Members	Total Member Added	Total Members Dropped	Gain/ Loss Members
2017-2018	0	1	-1	231	9	27	15	282	684	-402
2018-2019	2	1	1	388	74	22	10	494	418	76
2019-2020	2	0	2	502	82	93	12	689	318	371
2020-2021	0	3	-3	500	6	16	16	538	463	75
2021-2022	2	1	1	227	80	28	26	361	619	-258
Average	1	1	0	370	50	37	16	473	500	-28









MBR0065 Page 2 of 2 9/12/2022 2:35:03PM